

T-1 3/4 (5mm) VARIABLE HEIGHT LED BOARD **INDICATOR**

Part Number: WP7113BR6.35/ID

High Efficiency Red

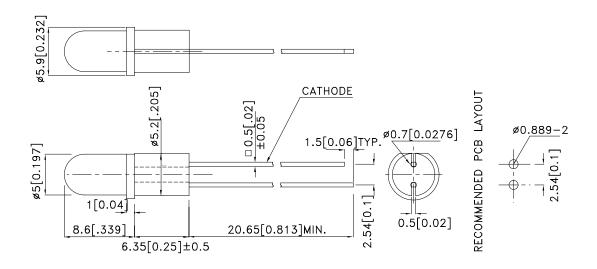
Features

- LED FIRMLY HELD BY SPACER-NO ADDITIONAL FIXTURING OR GLUEING NECESSARY.
- SUITABLE FOR BACK PANEL ILLUMINATION, CIRCUIT BOARD INDICATOR, LED INDICATOR.
- UL RATING:94V-0.
- HOUSING MATERIAL: TYPE 66 NYLON.
- RoHS COMPLIANT.

Description

The High Efficiency Red source color devices are made with Gallium Arsenide Phosphide on Gallium Phosphide Orange Light Emitting Diode.

Package Dimensions



- 1. All dimensions are in millimeters (inches).
- 2. Tolerance is $\pm 0.25(0.01")$ unless otherwise noted.
- Lead spacing is measured where the leads emerge from the package.
 Specifications are subject to change without notice.





SPEC NO: DSAF2103 **REV NO: V.2** DATE: MAY/23/2007 PAGE: 1 OF 4 APPROVED: WYNEC **CHECKED: Allen Liu** DRAWN: Y.L.LI ERP: 1102001487

Kingbright

Selection Guide

Part No.	Dice	lv (mcd) [2] Dice Lens Type @ 10mA		,	Viewing Angle [1]
		3,1	Min.	Тур.	201/2
WP7113BR6.35/ID	High Efficiency Red (GaAsP/GaP)	RED DIFFUSED	8	45	30°

Notes:

- 1. θ 1/2 is the angle from optical centerline where the luminous intensity is 1/2 the optical centerline value. 2. Luminous intensity/ luminous Flux: +/-15%.

Electrical / Optical Characteristics at TA=25°C

Symbol	Parameter	Device	Тур.	Max.	Units	Test Conditions
λpeak	Peak Wavelength	High Efficiency Red	627		nm IF=20mA	
λD [1]	Dominant Wavelength	High Efficiency Red	625		nm	IF=20mA
Δλ1/2	Spectral Line Half-width	High Efficiency Red	45		nm	IF=20mA
С	Capacitance	High Efficiency Red	15		pF	VF=0V;f=1MHz
VF [2]	Forward Voltage	High Efficiency Red	2	2.5	V	IF=20mA
lR	Reverse Current	High Efficiency Red		10	uA	V _R = 5V

- 1.Wavelength: +/-1nm.
- 2. Forward Voltage: +/-0.1V.

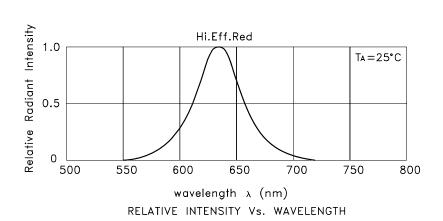
Absolute Maximum Ratings at TA=25°C

Parameter	High Efficiency Red	Units	
Power dissipation	75	mW	
DC Forward Current	30	mA	
Peak Forward Current [1]	160	mA	
Reverse Voltage	5	V	
Operating/Storage Temperature	-40°C To +85°C		
Lead Solder Temperature [2]	260°C For 3 Seconds		
Lead Solder Temperature [3]	260°C For 5 Seconds		

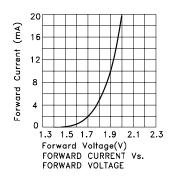
- 1. 1/10 Duty Cycle, 0.1ms Pulse Width.
- 2. 2mm below package base.
 3. 5mm below package base.

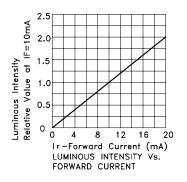
SPEC NO: DSAF2103 **REV NO: V.2** DATE: MAY/23/2007 PAGE: 2 OF 4 APPROVED: WYNEC **CHECKED: Allen Liu** DRAWN: Y.L.LI ERP: 1102001487

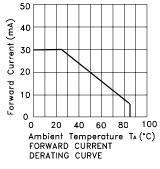
Kingbright

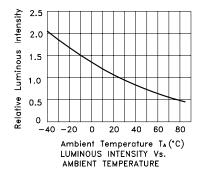


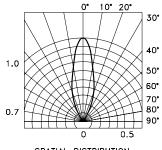
High Efficiency Red WP7113BR6.35/ID







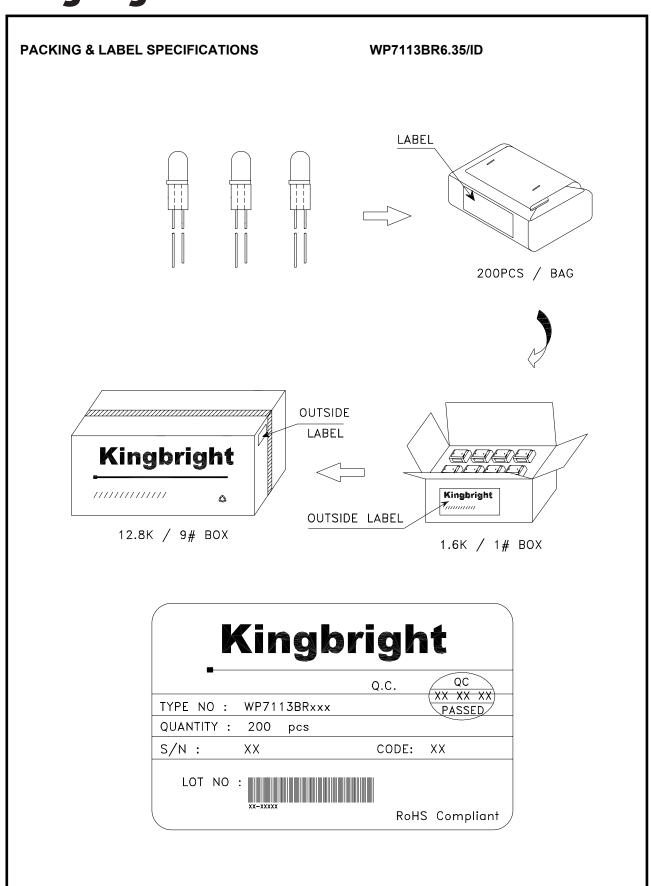




SPATIAL DISTRIBUTION

SPEC NO: DSAF2103 REV NO: V.2 DATE: MAY/23/2007 PAGE: 3 OF 4
APPROVED: WYNEC CHECKED: Allen Liu DRAWN: Y.L.LI ERP: 1102001487

Kingbright



SPEC NO: DSAF2103 APPROVED: WYNEC REV NO: V.2 CHECKED: Allen Liu DATE: MAY/23/2007 DRAWN: Y.L.LI PAGE: 4 OF 4 ERP: 1102001487